

Fall 2020 Reopening Plan

July 27, 2020

Timeline

- June 16, 2020 Parent Survey
- July 1, 2020 Initial Meeting with Wayne Memorial Hospital for foundational discussions.
- July 2 July 9, 2020 Individual District Pandemic Meetings to develop template. (i.e. School Nurses, Administration, Transportation, Building and Grounds, Food Service, Information Technology).
- July 10, 2020 Wayne Highlands School District, Wallenpaupack Area School District and Western Wayne met to develop common plan
- July 13 July 14, 2020 Continued District Pandemic Meetings to develop template.
- July 15, 2020 Met with Wayne Memorial Hospital, Wayne/Pike Department of Health, Wayne/Pike Emergency Management Directors, Wallenpaupack Area School District, Delaware Valley School District and Western Wayne School District to review common plan.
- July 16 24, 2020 Review plan with Pandemic Teams and revise and adjust as needed.
- July 27, 2020 Presentation of plan to the Wayne Highlands Board of Education
- July 29, 2020 Public release of plan
- July 30 August 7, 2020 Building Q&A Zoom Stakeholder Meetings
- August 5 10, 2020 Parent Survey
- August 10, 2020 Parent/Student Educational Declaration deadline

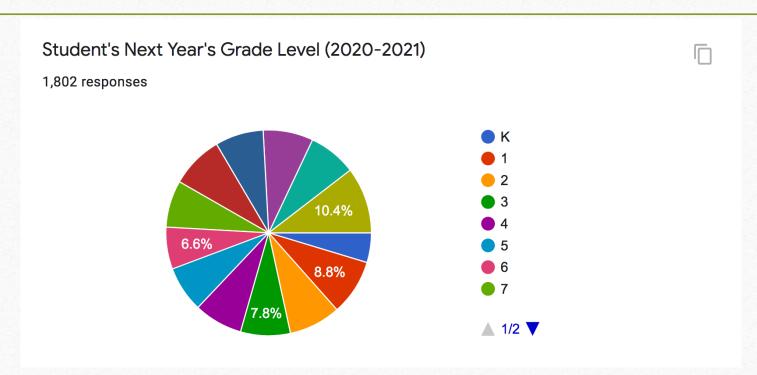
Stakeholders

- Local Districts (Delaware Valley, Wallenpaupack, Western Wayne, I.U. #19)
- Wayne Memorial Hospital
- Wayne County Department of Health
- Wayne County Emergency Management
- Administration
- Representatives from Professional and Support Staff
- Parent Survey

Parent Survey

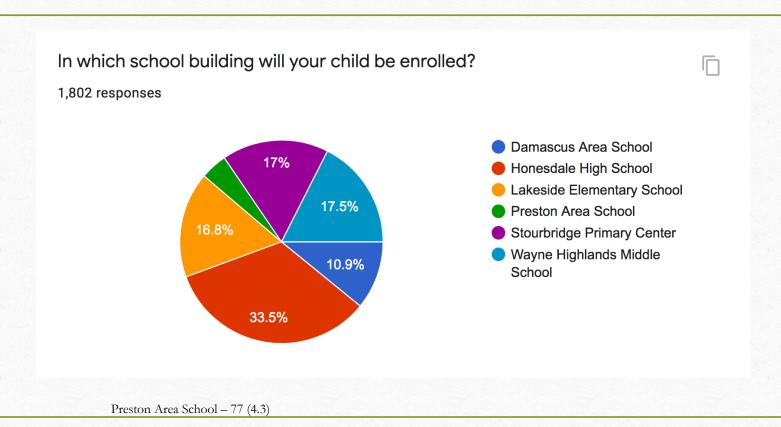
- 1,802 surveys completed with a 2,402 projected enrollment for the 2020-21school year
- 75% response rate
- To best serve our students, parents were asked to complete the survey for every child in their household as the responses may be different depending on each child's age, grade, and needs.

Survey Results (Student Demographics)

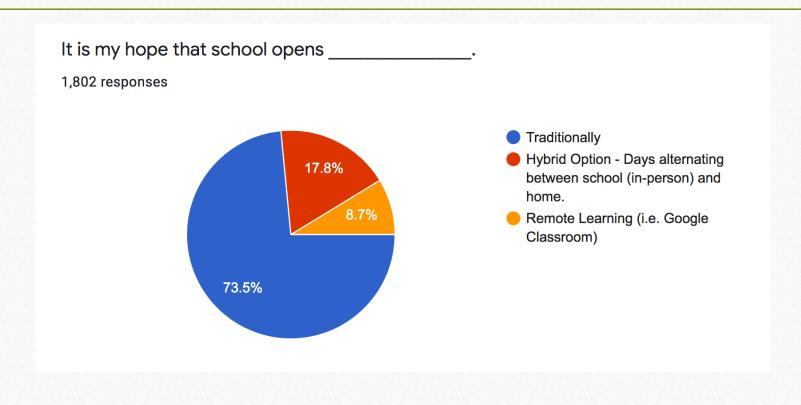


K - 84 (4.7%), Grade 1 - 158 (8.8%), Grade 2 - 147 (8.2%), Grade 3 - 141 (7.8%), Grade 4 - 138 (7.7%), Grade 5 - 130 (7.2%), Grade 6 - 119 (6.6%), Grade 7 - 133 (7.4%), Grade 8 - 149 (8.3%), Grade 9 - 137 (7.6%), Grade 10 - 142 (7.9%), Grade 11 - 136 (7.5%), Grade 12 - 188 (10.4%)

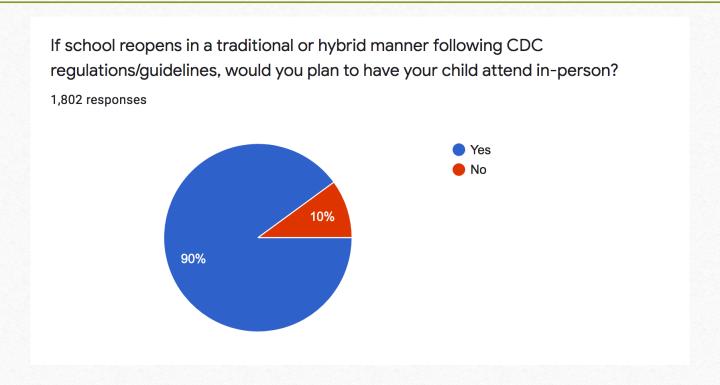
Survey Results (Student Demographics)



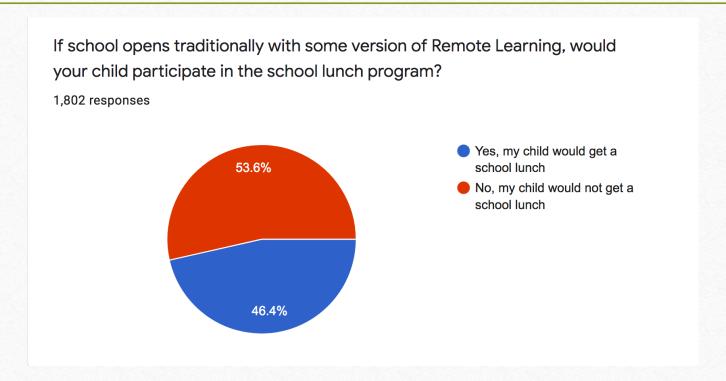
Survey Results (Informational)



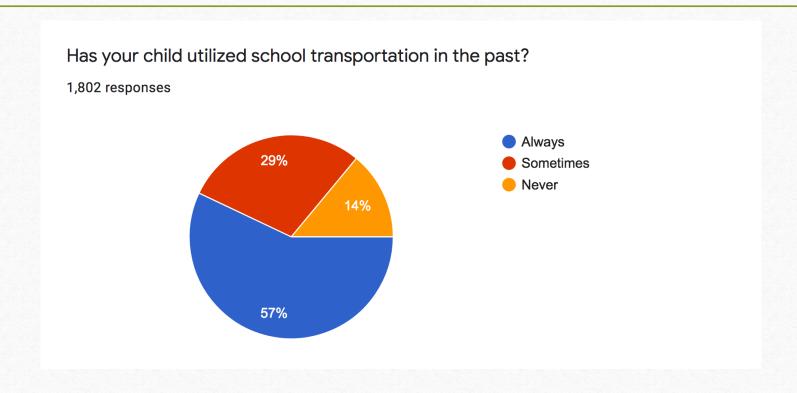
Survey Results (Informational)



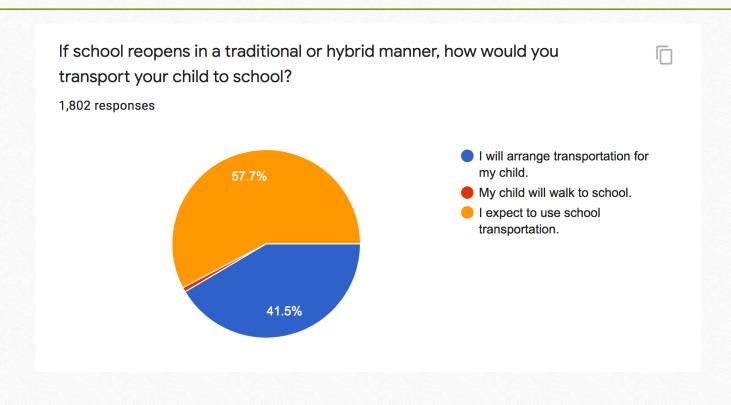
Survey Results (Food Service)



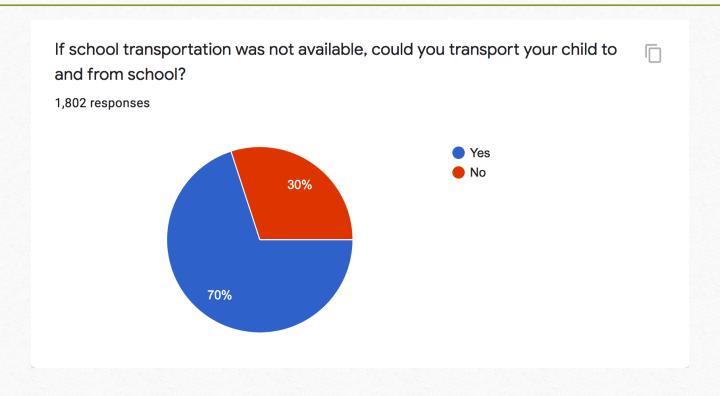
Survey Results (Transportation)

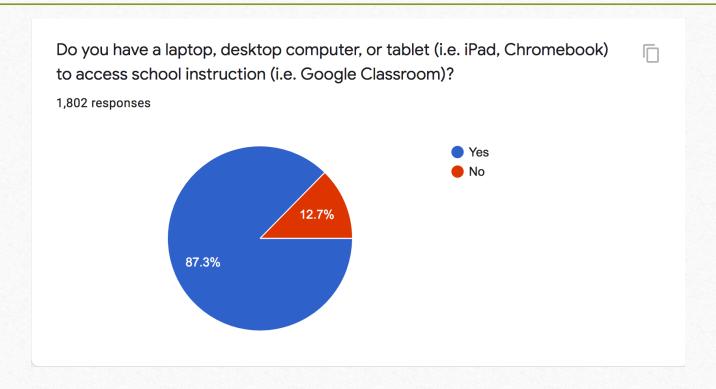


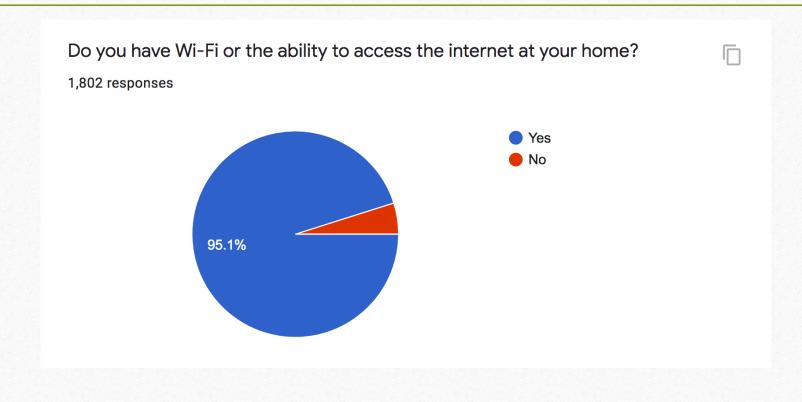
Survey Results (Transportation)

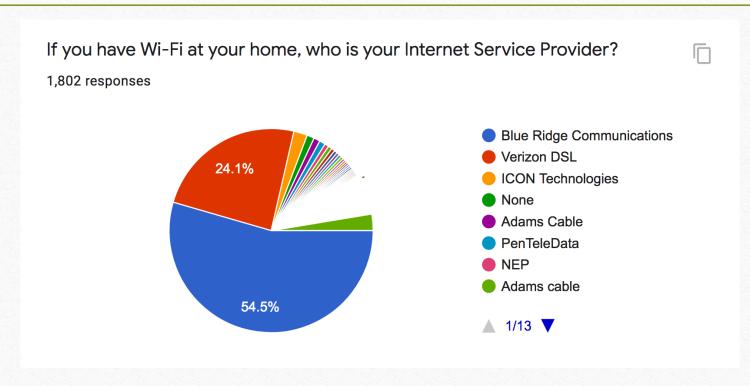


Survey Results (Transportation)

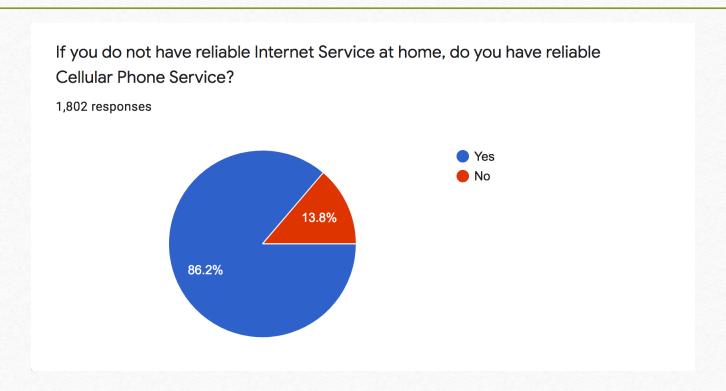


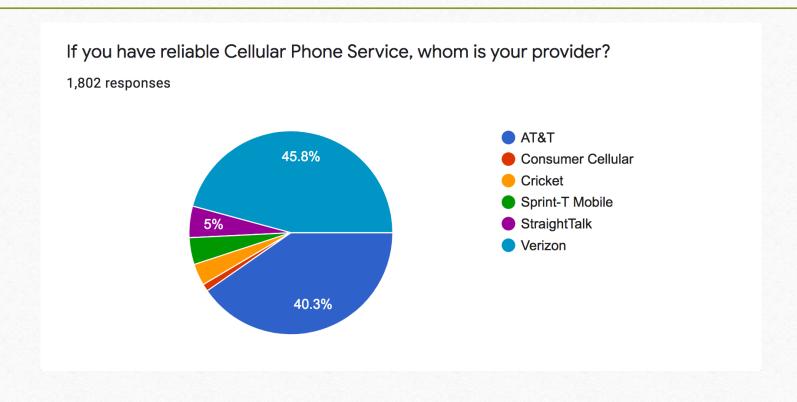




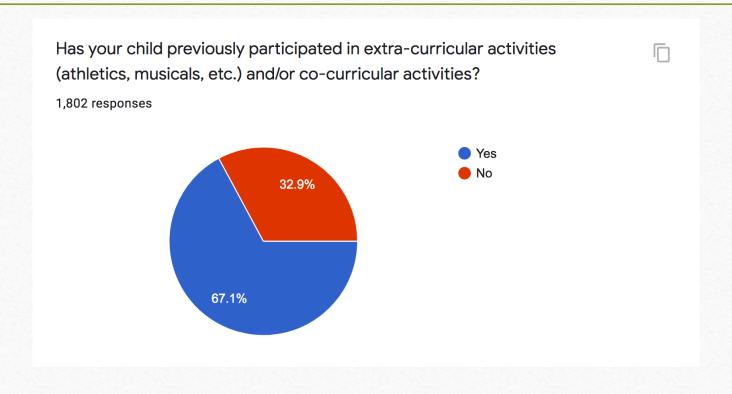


Examples: ICON, Adams Cable, PenTeleData, NEP, TDS, Laurel Highlands, Hughes Net, Viasat, Hancock Telephone Co., Hancock Cable, mobile hotspots, Orbi, etc.

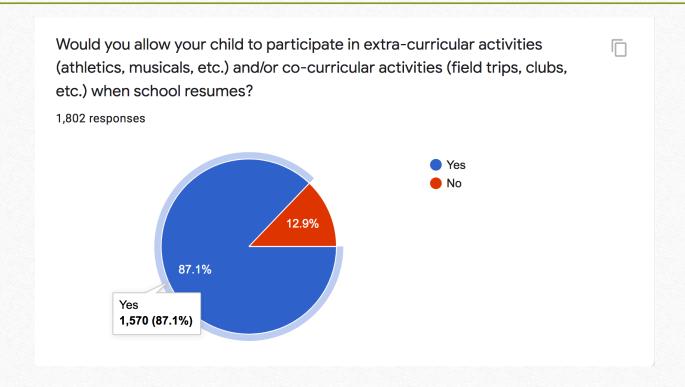




Survey Results (Extra-Curricular Activities)



Survey Results (Extra-Curricular Activities)



Health and Safety Plan

- Thank you for your continued cooperation, understanding and trust as we navigate through this very difficult and complicated time. We are all in this together.
- Survey Results, Public Opinion, Meeting parents and students where they are Respect
- Pillars of the Plan Education, Communication, Flexibility
- PDE, CDC, Department of Health, American Academy of Pediatrics, Wayne Memorial Hospital
- Focus on the logistics of bringing students back to school safely, according to guidelines.
- What are the necessary/recommended protocols, precautions and procedures?
- All encompassing (Continuity of Education, Health/Safety, Training/Professional Development, Transportation, Food Service, Building and Grounds, Daily Cleaning/Disinfecting,